BLAZING SKY SITE NAME:

PROJECT DESCRIPTION: PROPOSED

TELECOMMUNICATIONS

FACILITY

TOWER TYPE: 100' MONOPOLE TOWER

SITE ADDRESS: 4140 MANASTASH RD

ELLENSBURG. WA 98926

(KITTITAS COUNTY)

AREA OF 2,500 ± SQ. FT. **CONSTRUCTION:** (LEASE AREA)

JURISDICTION: KITTITAS COUNTY

PARCEL #: 17-18-18010-0010

ZONING: 91 UNDEVELOPED - LAND

PROJECT INFORMATION

46° 58' 14.97" N (NAD '83)* **LATITUDE** 120° 37' 33.18" W (NAD '83)* LONGITUDE

GROUND ELEVATION





FROM GRANT COUNTY REGIONAL AIRPORT: HEAD EAST TOWARD PATTON BLVD NE. SL. USE ANY LANE TO TURN LEFT ONTO WA-17 S. TURN RIGHT ONTO E BROADWAY AVE/ BROADWAY EXTENDED NE. E BROADWAY AVE TURNS RIGHT AND BECOMES PIONEER WAY. CONTINUE ONTO E BROADWAY AVE. TURN RIGHT TOMERGE ONTO I-90 W TOWARD SEATTLE. MERGE ONTO I-90 W. TAKE EXIT 109 W. TURN RIGHT ONTO CANYON RD. TURN LEFT ONTO UMPTANUM RD. TURN RIGHT ONTO MANASTASH RD. DESTINATION WILL BE ON THE LEFT

DRIVING DIRECTIONS



KITTITAS CO CDS **RECEIVED** 07/13/2023

SITE NAME: BLAZING SKY



USA • INTERNATIONAL

4140 MANASTASH RD. **ELLENSBURG, WA 98926** (KITTITAS COUNTY)

SHEET DESCRIPTION

CALL FOR UNDERGROUND UTILITIES PRIOR TO DIGGING

SITE CONSTRUCTION MANAGER:

CITY, STATE, ZIP: BOULDER, CO 80301 CONTACT: CARRI WULLNER

WIBLUE, INC. COREY BONNER

326 TRYON ROAD

326 TRYON ROAD

STRAND VICTOR A

(919) 661-6351

GRAHAM M. ANDRES, P.E.

CONTACT: STATE, ZIP: RALEIGH, NC 27603
GRAHAM, M. ANDRES, P.E. (919) 661-6351

(800) 782-5348

EMERGENCY: **CALL 911**

NAME:

NAME:

NAME: ADDRESS: CITY, STATE, ZIP: PHONE: CONTACT:

NAME:

NAME:

NAME:

ADDRESS:

CONTACT:

ADDRESS:

CONTACT:

ADDRESS:

SITE APPLICANT:

ORIGINAL SURVEYOR:

ELECTRICAL ENGINEER:

PROPERTY OWNER:

CITY, STATE, ZIP: RALEIGH, NC 27603

CIVIL ENGINEER:

Know what's **below**. Call before you dig.

ATLAS TOWER HOLDINGS, LLC

3002 BLUFF STREET SUITE 300

TOWER ENGINEERING PROFESSIONALS

TOWER ENGINEERING PROFESSIONALS

ALL WORK AND MATERIALS SHALL BE PERFORMED AND INSTALLED IN ACCORDANCE WITH THE CURRENT EDITIONS OF THE FOLLOWING CODES AS ADOPTED BY THE LOCAL GOVERNING AUTHORITIES NOTHING IN THESE PLANS IS TO BE CONSTRUED TO PERMIT WORK NOT CONFORMING TO THE LATEST EDITIONS OF THE FOLLOWING:

- INTERNATIONAL BUILDING CODE 4. (2018 EDITION)

 - INTERNATIONAL CODE COUNCIL ANSI/TIA/EIA-222-H
- (2018 EDITION)
 LOCAL BUILDING CODE
 CITY/COUNTY ORDINANCES
- ASSOCIATED APPURTENANCES ON A PROPOSED MONOPOLE TOWER. FENCED COMPOUND & SERVICE EQUIPMENT FOR FUTURE CARRIERS. NO WATER OR

CONSTRUCTION OF A TELECOMMUNICATION FACILITY, CONSISTING OF ANTENNAS

- FACILITY DESIGNED IN ACCORDANCE WITH KITTITAS COUNTY REGULATIONS. THIS IS AN UNMANNED FACILITY WHICH WILL NOT REQUIRE ANY WATER OR SEWER FACILITIES. TRAFFIC WILL CONSIST ONLY OF MAINTENANCE PERSONNEL, VISITING THE SITE

CODE COMPLIANCE

PROJECT DESCRIPTION & NOTES

HANSON RD HANSON RD BARNES RD
MANASTASH RD MANASTASH RD
PETANUH RD
OS HITMLIAM

I LOCATION MAP

CONTACT INFORMATION

ADDRESS: 4140 MANASTRASH RD CITY, STATE, ZIP: ELLENSBURG, WA 98926

UTILITIES: POWER COMPANY: TBD ADDRESS: **CUSTOMER SERVICE: METER # NEAR SITE:**

T1 TITLE SHEET 0 GENERAL NOTES 0 **Z**1 SITE PLAN 0 COMPOUND DETAIL 0 Z3 TOWER ELEVATON 0 Z4 FENCED DETAILS 0 **INDEX OF SHEETS**



PLANS PREPARED BY

10MMG

SEAL:

REV

SHEET NUMBER

REVISION: 0 TEP#:331662.399

GENERAL NOTES:

- 1. ALL REFERENCES TO OWNER IN THESE DOCUMENTS SHALL BE CONSIDERED ATLAS TOWER 1, LLC OR ITS DESIGNATED REPRESENTATIVE.
- ALL WORK PRESENTED ON THESE DRAWINGS MUST BE COMPLETED BY THE CONTRACTOR UNLESS NOTED OTHERWISE. THE CONTRACTOR MUST HAVE CONSIDERABLE EXPERIENCE IN PERFORMANCE OF WORK SIMILAR TO THAT DESCRIBED HEREIN, BY ACCEPTANCE OF THIS ASSIGNMENT, THE CONTRACTOR IS ATTESTING THAT HE DOES HAVE SUFFICIENT EXPERIENCE AND ABILITY. THAT HE IS KNOWLEDGABLE OF THE WORK TO BE PERFORMED AND THAT HE IS PROPERLY LICENSED AND PROPERLY REGISTERED TO DO THIS WORK IN THE STATE OF WASHINGTON.
- 3. STRUCTURE IS DESIGNED IN ACCORDANCE WITH ANSI/TIA/EIA-222-G-2, 2009. THIS CONFORMS TO THE OREGON STRUCTURAL SPECIALTY CODE, 2018 EDITION.
- 4. SHALL BE COMPLETED IN ACCORDANCE WITH THE WASHINGTON STRUCTURAL SPECIALTY CODE, 2018 EDITION.
- UNLESS SHOWN OR NOTED OTHERWISE ON THE CONTRACT DRAWINGS. OR IN THE SPECIFICATIONS, THE FOLLOWING NOTES SHALL APPLY TO THE MATERIALS LISTED HEREIN, AND TO THE PROCEDURES TO BE USED ON THIS PROJECT.
- 6. ALL HARDWARE ASSEMBLY MANUFACTURER'S INSTRUCTIONS SHALL BE FOLLOWED EXACTLY AND SHALL SUPERCEDE ANY CONFLICTING NOTES ENCLOSED HEREIN.
- 7. IT IS THE CONTRACTOR'S SOLE RESPONSIBILITY TO DETERMINE ERECTION PROCEDURE AND SEQUENCE TO ENSURE THE SAFETY OF THE STRUCTURE AND IT'S COMPONENT PARTS DURING ERECTION AND/OR FIELD MODIFICATIONS. THIS INCLUDES, BUT IS NOT LIMITED TO, THE ADDITION OF TEMPORARY BRACING, GUYS OR TIE DOWNS THAT MAY BE NECESSARY. SUCH MATERIAL SHALL BE REMOVED AND SHALL REMAIN THE PROPERTY OF THE CONTRACTOR AFTER THE COMPLETION OF THE PROJECT.
- 8. ALL DIMENSIONS, ELEVATIONS, AND EXISTING CONDITIONS SHOWN ON THE DRAWINGS SHALL BE FIELD VERIFIED BY THE CONTRACTOR PRIOR TO BEGINNING ANY MATERIALS ORDERING, FABRICATION OR CONSTRUCTION WORK ON THIS PROJECT. CONTRACTOR SHALL NOT SCALE CONTRACT DRAWINGS IN LIEU OF FIELD VERIFICATIONS. ANY DISCREPANCIES SHALL BE IMMEDIATELY BROUGHT TO THE ATTENTION OF THE OWNER AND THE OWNER'S ENGINEER. THE DISCREPANCIES MUST BE RESOLVED BEFORE THE CONTRACTOR IS TO PROCEED WITH THE WORK. THE CONTRACT DOCUMENTS DO NOT INDICATE THE METHOD OF CONSTRUCTION. THE CONTRACTOR SHALL SUPERVISE AND DIRECT THE WORK AND SHALL BE SOLELY RESPONSIBLE FOR ALL CONSTRUCTION MEANS, METHODS, TECHNIQUES, SEQUENCES, AND PROCEDURES. OBSERVATION VISITS TO THE SITE BY THE OWNER AND/OR THE ENGINEER SHALL NOT INCLUDE INSPECTION OF THE PROTECTIVE MEASURES OR THE PROCEDURES
- 9. ALL MATERIALS AND EQUIPMENT FURNISHED SHALL BE NEW AND OF GOOD QUALITY, FREE FROM FAULTS AND DEFECTS AND IN CONFORMANCE WITH THE CONTRACT DOCUMENTS. ANY AND ALL SUBSTITUTIONS MUST BE PROPERLY APPROVED AND AUTHORIZED IN WRITING BY THE OWNER AND ENGINEER PRIOR TO INSTALLATION. THE CONTRACTOR SHALL FURNISH SATISFACTORY EVIDENCE AS TO THE KIND AND QUALITY OF THE MATERIALS AND EQUIPMENT BEING SUBSTITUTED.
- 10. THE CONTRACTOR SHALL BE RESPONSIBLE FOR INITIATING, MAINTAINING, AND SUPERVISING ALL SAFETY PRECAUTIONS AND PROGRAMS IN CONNECTION WITH THE WORK. THE CONTRACTOR IS RESPONSIBLE FOR ENSURING THAT THIS PROJECT AND RELATED WORK COMPLIES WITH ALL APPLICABLE LOCAL, STATE, AND FEDERAL SAFETY CODES AND REGULATIONS GOVERNING
- 11. ACCESS TO THE PROPOSED WORK SITE MAY BE RESTRICTED. THE CONTRACTOR SHALL COORDINATE INTENDED CONSTRUCTION ACTIVITY, INCLUDING WORK SCHEDULE AND MATERIALS ACCESS, WITH THE RESIDENT LEASING AGENT FOR APPROVAL.
- 12. BILL OF MATERIALS AND PART NUMBERS LISTED ON CONSTRUCTION DRAWINGS ARE INTENDED TO AID CONTRACTOR. CONTRACTOR SHALL VERIFY PARTS AND QUANTITIES WITH MANUFACTURER PRIOR TO BIDDING AND/OR ORDERING MATERIALS.
- 13. ALL PERMITS THAT MUST BE OBTAINED ARE THE RESPONSIBILITY OF THE CONTRACTOR. THE CONTRACTOR WILL BE RESPONSIBLE FOR ABIDING BY ALL CONDITIONS AND REQUIREMENTS OF THE PERMITS.
- 14. 24 HOURS PRIOR TO THE BEGINNING OF ANY CONSTRUCTION, THE CONTRACTOR MUST NOTIFY THE APPLICABLE JURISDICTIONAL (STATE, COUNTY OR CITY) ENGINEER.
- 15. THE CONTRACTOR SHALL REWORK (DRY, SCARIFY, ETC.) ALL MATERIAL NOT SUITABLE FOR SUBGRADE IN ITS PRESENT STATE. AFTER REWORKING, IF THE MATERIAL REMAINS UNSUITABLE. THE CONTRACTOR SHALL UNDERCUT THIS MATERIAL AND REPLACE WITH APPROVED MATERIAL. ALL SUBGRADES SHALL BE PROOFROLLED WITH A FULLY LOADED TANDEM AXLE DUMP TRUCK PRIOR TO PAVING. ANY SOFTER MATERIAL SHALL BE REWORKED OR REPLACED.
- 16. THE CONTRACTOR IS REQUIRED TO MAINTAIN ALL PIPES, DITCHES, AND OTHER DRAINAGE STRUCTURES FREE FROM OBSTRUCTION UNTIL WORK IS ACCEPTED BY THE OWNER. THE CONTRACTOR IS RESPONSIBLE FOR ANY DAMAGES CAUSED BY FAILURE TO MAINTAIN DRAINAGE STRUCTURE IN OPERABLE CONDITION.
- 17. ALL MATERIALS AND WORKMANSHIP SHALL BE WARRANTED FOR ONE YEAR FROM ACCEPTANCE DATE.
- 18. ALL BUILDING DIMENSIONS SHALL BE VERIFIED WITH THE PLANS (LATEST REVISION) PRIOR TO COMMENCING CONSTRUCTION. NOTIFY THE ENGINEER IMMEDIATELY IF ANY DISCREPANCIES ARE DISCOVERED. THE OWNER SHALL HAVE A SET OF APPROVED PLANS AVAILABLE AT THE SITE AT ALL TIMES WHILE WORK IS BEING PERFORMED. A DESIGNATED RESPONSIBLE EMPLOYEE SHALL BE AVAILABLE FOR CONTACT BY GOVERNING AGENCY INSPECTORS.

STRUCTURAL STEEL NOTES:

- THE FABRICATION AND ERECTION OF STRUCTURAL STEEL SHALL CONFORM TO THE AISC SPECIFICATIONS AND MANUAL OF STEEL CONSTRUCTION, 14TH EDITION.
- 2. UNLESS OTHERWISE NOTED, ALL STRUCTURAL ELEMENTS SHALL CONFORM TO THE FOLLOWING REQUIREMENTS: A. STRUCTURAL STEEL, ASTM DESIGNATION A36 OR A992 GR50.
 - B. ALL BOLTS, ASTM A325 TYPE I GALVANIZED HIGH STRENGTH BOLTS.
 - C. ALL NUTS, ASTM A563 CARBON AND ALLOY STEEL NUTS.

 - D. ALL WASHERS, ASTM F436 HARDENED STEEL WASHERS.
- 3. ALL CONNECTIONS NOT FULLY DETAILED ON THESE PLANS SHALL BE DETAILED BY THE STEEL FABRICATOR IN ACCORDANCE WITH AISC SPECIFICATIONS AND MANUAL OF STEEL CONSTRUCTION, 14TH EDITION.
- 4. HOLES SHALL NOT BE FLAME CUT THRU STEEL UNLESS APPROVED BY THE ENGINEER.
- 5. HOT-DIP GALVANIZE ALL ITEMS UNLESS OTHERWISE NOTED, AFTER FABRICATION WHERE PRACTICABLE. GALVANIZING: ASTM A123, ASTM A153/A153M OR ASTM A653/A653M, G90, AS APPLICABLE.
- REPAIR DAMAGED SURFACES WITH GALVANIZING REPAIR METHOD AND PAINT CONFORMING TO ASTM A780 OR BY APPLICATION OF STICK OR THICK PASTE MATERIAL SPECIFICALLY DESIGNED FOR REPAIR OF GALVANIZING, CLEAN AREAS TO BE REPAIRED AND REMOVE SLAG FROM WELDS. HEAT SURFACES TO WHICH STICK OR PASTE MATERIAL IS APPLIED, WITH A TORCH TO A TEMPERATURE SUFFICIENT TO MELT THE METALLICS IN STICK OR PASTED; SPREAD MOLTEN MATERIAL UNIFORMLY OVER SURFACES TO BE COATED AND WIPE OFF EXCESS MATERIAL.
- 7. A NUT LOCKING DEVICE SHALL BE INSTALLED ON ALL PROPOSED AND/OR REPLACED BOLTS.
- 8. ALL PROPOSED AND/OR REPLACED BOLTS SHALL BE OF SUFFICIENT LENGTH TO EXCLUDE THE THREADS FROM THE SHEAR PLANE.
- 9. ALL PROPOSED AND/OR REPLACED BOLTS SHALL BE OF SUFFICIENT LENGTH SUCH THAT THE END OF THE BOLT BE AT LEAST FLUSH WITH THE FACE OF THE NUT. IT IS NOT PERMITTED FOR THE BOLT END TO BE BELOW THE FACE OF THE NUT AFTER TIGHTENING IS COMPLETED.
- 10. ALL ASSEMBLY BOLTS ARE TO BE TIGHTENED TO A "SNUG TIGHT" CONDITION AS DEFINED IN SECTION 8.1 OF THE AISC, "SPECIFICATION FOR STRUCTURAL JOINTS USING ASTM A325 OR A490 BOLTS", DATED JUNE 30, 2004.
- 11. FLAT WASHERS ARE TO BE INSTALLED WITH BOLTS OVER SLOTTED HOLES.
- 12. DO NOT OVER TORQUE ASSEMBLY BOLTS. GALVANIZING ON BOLTS, NUTS, AND STEEL PARTS; MAY ACT AS A LUBRICANT, THUS OVER TIGHTENING MAY OCCUR AND MAY CAUSE BOLTS TO CRACK AND SNAP OFF.
- 13. PAL NUTS ARE TO BE INSTALLED AFTER NUTS ARE TIGHT AND WITH EDGE LIP OUT. PAL NUTS ARE NOT REQUIRED WHEN SELF-LOCKING NUTS ARE PROVIDED.
- 14. GALVANIZED ASTM A325 BOLTS SHALL NOT BE REUSED.
- 15. WELDING SHALL BE PERFORMED IN ACCORDANCE WITH AMERICAN WELDING SOCIETY (AWS) D1.1-2010 STRUCTURAL WELDING CODE - STEEL.

PROJECT INFORMATION:

BLAZING SKY

4140 MANASTASH RD ELLENSBURG, WA 98923 (KITTITAS COUNTY)

PLANS PREPARED FOR:



Office: (888) 609-9596

PLANS PREPARED FOR:

3002 BLUFF STREET, SUITE 300 BOULDER, CO 80301 Office: (303) 448-8896

PLANS PREPARED BY:



TOWER ENGINEERING PROFESSIONALS 500 E. 84TH AVE. SUITE C10 THORNTON, CO 80229 OFFICE: (303) 566-9914 www.tepgroup.net



0	05-26-23	ZONING
REV	DATE	ISSUED FOR:

RSR | CHECKED BY: DRAWN BY:

SHEET TITLE:

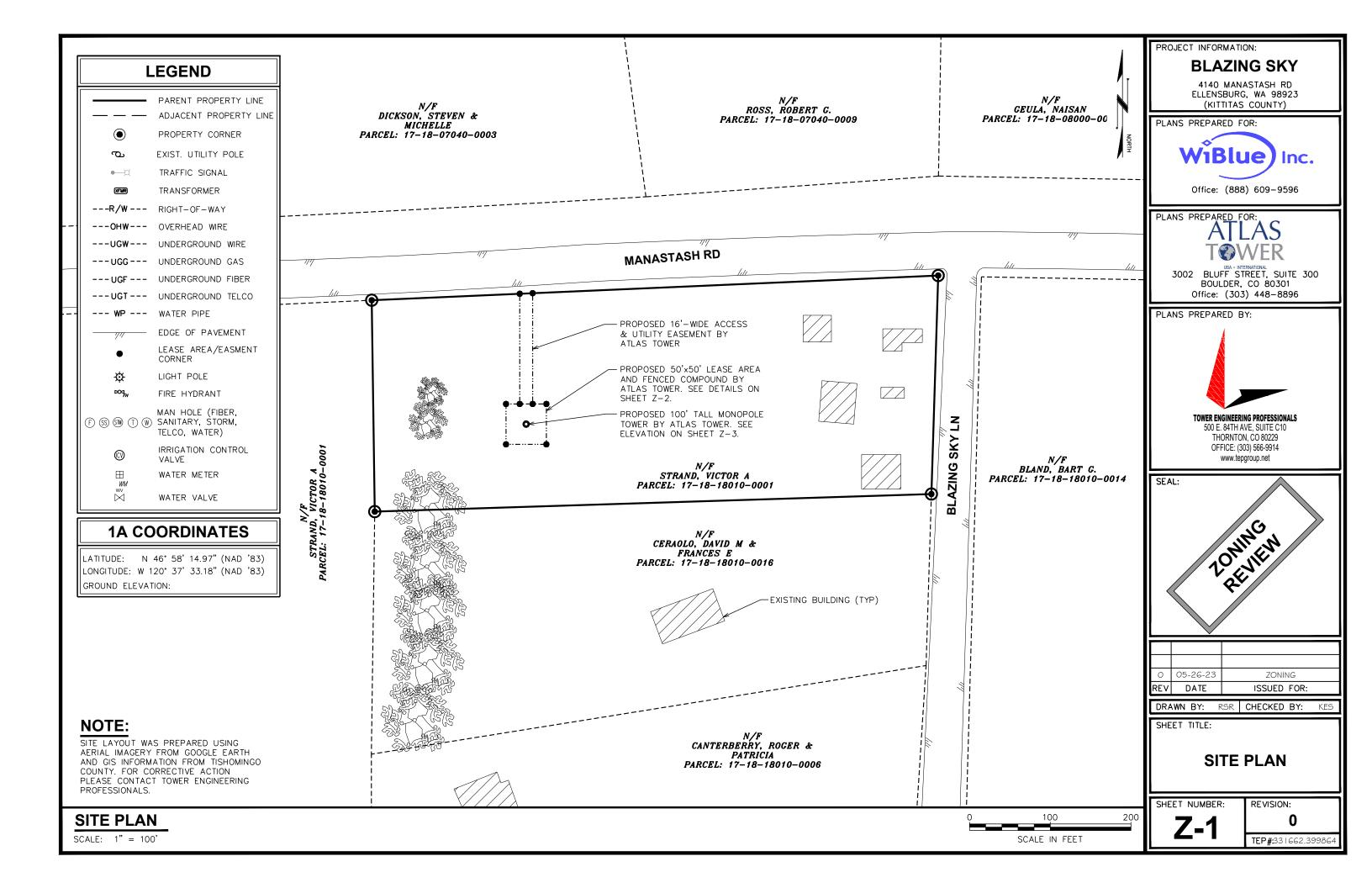
GENERAL NOTES

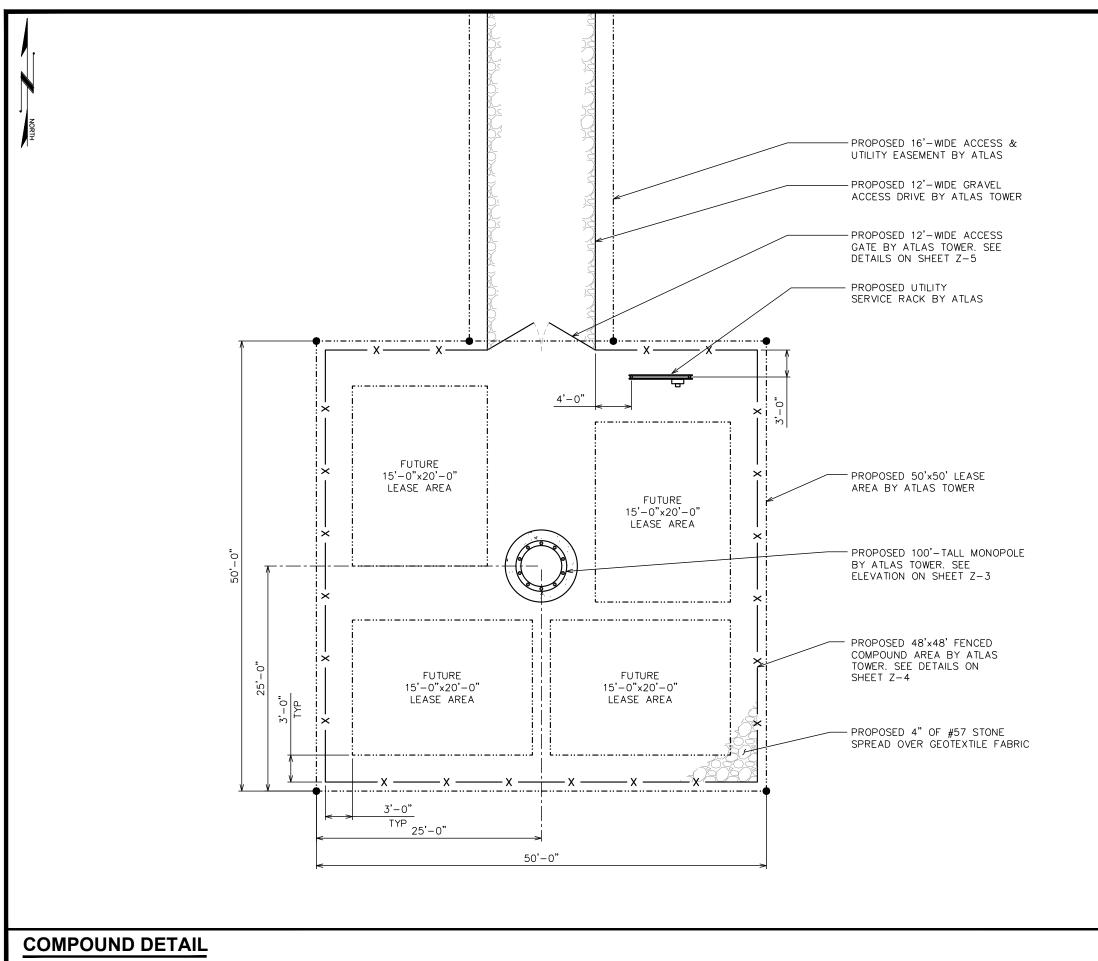
SHEET NUMBER:

REVISION:

TEP#:331662.39986

N-'





PROJECT INFORMATION:

BLAZING SKY

4140 MANASTASH RD ELLENSBURG, WA 98923 (KITTITAS COUNTY)

PLANS PREPARED FOR:



Office: (888) 609-9596

PLANS PREPARED FOR:

3002 BLUFF STREET, SUITE 300 BOULDER, CO 80301 Office: (303) 448–8896

PLANS PREPARED BY:



TOWER ENGINEERING PROFESSIONALS 500 E. 84TH AVE, SUITE C10

THORNTON, CO 80229 OFFICE: (303) 566-9914 www.tepgroup.net



0	05-26-23	ZONING
REV	DATE	ISSUED FOR:

DRAWN BY: RSR CHECKED BY:

SHEET TITLE:

COMPOUND DETAIL

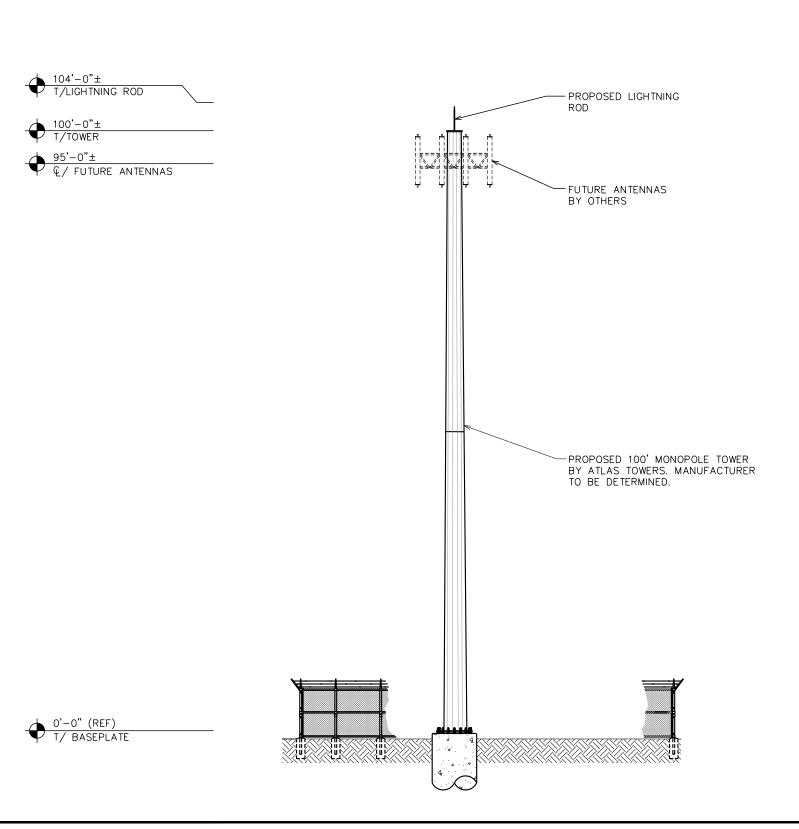
SHEET NUMBER: **Z-2**

SCALE IN FEET

REVISION:

TEP#:331662.39986

SCALE: $\frac{3}{32}$ " = 1'-0"



NOTES:

- TOWER TO REMAIN A GALVANIZED COLOR, OR AS DIRECTED PER JURISDICTION.
- 2. TOWER SHALL BE LIT ONLY IF REQUIRED BY THE FEDERAL AVIATION ADMINISTRATION.
- 3. PROPOSED COAX ROUTED INSIDE TOWER WITH HOISTING GRIPS.
- 4. TOWER TO INCLUDE SAFETY CABLE. DO NOT INCLUDE SAFETY CLIMB MECHANISM.
- 5. TOWER EQUIPMENT LOADING AND CENTERLINES ARE SHOWN FOR REFERENCE ONLY AND ARE SUBJECT TO CHANGE.

PROJECT INFORMATION:

BLAZING SKY

4140 MANASTASH RD ELLENSBURG, WA 98923 (KITTITAS COUNTY)

PLANS PREPARED FOR:



Office: (888) 609-9596



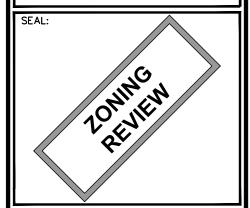
3002 BLUFF STREET, SUITE 300
BOULDER, CO 80301
Office: (303) 448–8896

PLANS PREPARED BY:



TOWER ENGINEERING PROFESSIONALS 500 E. 84TH AVE, SUITE C10 THORNTON, CO 80229

OFFICE: (303) 566-9914 www.tepgroup.net



0	05-26-23	ZONING
REV	DATE	ISSUED FOR:

DRAWN BY: RSR CHECKED BY: KES

SHEET TITLE:

TOWER ELEVATION

SHEET NUMBER:

REVISION:

TEP#:331662.399864

TOWER ELEVATION

SCALE: χ_{6} " = 1'-0"

SCALE IN FEET

